

MATERIALS AND ACCESSORIES

KONE Design Collection

CREATING THE PERFECT ELEVATOR

When it comes to creating a consistent look and feel throughout your building, elevators play a key role. By freely combining KONE's flexible and versatile selection of materials and accessories, you can create an elevator interior that matches your building's design perfectly.

HOW TO CREATE YOUR CUSTOM ELEVATOR DESIGN

Our wide range of available choices ensures that you can find the perfect combination to match your building's design, budget, and intended use requirements. For example, if durability and comfort are important, stone flooring is long-lasting and maintains its appearance even under heavy use, while colored or wood laminate wall finishes help to create a warm ambience inside the car. For a more exclusive look and feel, our new patterned steel and 3D glass finishes can really make your elevator stand out.

Select your ceiling design

KONE offers a wide range of different ceiling designs, equipped with modern and innovative lighting solutions that help create just the right atmosphere inside the elevator. Our ceilings are designed to give the best possible lighting quality while avoiding glare, ensuring every elevator trip is a pleasant and safe one. KONE's lighting solutions are also energy efficient – our LED lights use 80% less energy than traditional halogen lights.

Choose your accessories

Our accessories are designed to increase convenience for passengers, and include options such as handrails, seats, car operating panels, information screens, and tenant directories. KONE accessories have been designed to meet the specific requirements of different users and building types. For example, we offer special graphics designed for car operating panels in senior housing and children's hospitals, as well as customizable solutions for office, hotel, and retail environments.

MATERIALS AND ACCESSORIES FOR ALL PURPOSES


This catalog presents our complete selection of elevator car interior materials and accessories. The options are grouped into three categories: basic, standard, and premium. Premium materials and accessories have been created using exclusive materials and components.

For more design inspiration, take a look at the KONE Design Collection car interiors at www.kone.XX/XXXX. Consult your KONE sales contact to discuss your final interior selection and to get any additional information and support you may need.

MIX & MATCH CAR ELEMENTS



Accessories and materials



Lighting: LED tubes

Finishing: PP10 White painted RAL9010

ST4 Silver brushed stainless steel




CL88

Lighting: LED spot

Finishing: ST4 Silver brushed stainless steel

MP1 Silver mirror polished stainless steel

MP2 Golden mirror polished stainless steel



Lighting: LED tubes

Finishing: ST4 Silver brushed stainless steel

MP1 Silver mirror polished stainless steel



CL80

Lighting: LED spot

Finishing: **PP10** White painted RAL9010

ST4 Silver brushed stainless steel

MP1 Silver mirror polished stainless steel




CL91

Lighting: LED tubes

Finishing: **PP10** White painted RAL9010

ST4 Silver brushed stainless steel



CL103

Lighting: **LED** tubes

Finishing: **PP10** White painted RAL9010

ST4 Silver brushed stainless steel

Aluminium



Round aluminium tube with black plastic end caps



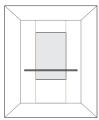
Curved ends silver brushed



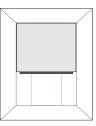
Round curved aluminium tube with black plastic end caps



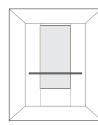
Round silver brushed



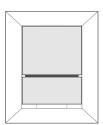
MR1 Partial width, partial height



Full width, partial height



MR1 Partial width, medium height



Full width, full height

WALLS

Painted steel



PP10* Pure White



PP18* Linen Brown



PP20* Wool Gray



PP22* Fresh Green

Metallic painted steel



METP1* Champagne



METP2* Cosmo Red

Brushed stainless steel



F1* Asturias Satin



ST4* Silver



ST5* Copper



A (AISI316)* Acid proof


* Available also for front wall

FLOORS

PVC



D-6 Light Brown



D24 Moon White



D25 Rocky Gray



D26 Lava Stone



D27 Saturn Brown



D29 Mars Red



D30 Galaxy



D31 Bamboo

Patterned PVC



DG01 Browny




DG02 Chessboard



DG03 Puzzle soft



DG04 Puzzle bright




DG05 Legno



DG06 Blusher

CEILINGS




CL70

Lighting: **LED** tubes

Finishing: **ST4** Silver brushed stainless steel

MP1 Silver mirror polished stainless steel



CL72

Lighting: **LED** tubes

Finishing: PP10 White painted RAL9010

ST4 Silver brushed stainless steel



CL97

Lighting: LED square

Finishing: ST4 Silver brushed stainless steel

MP1 Silver mirror polished stainless steel

MP2 Golden mirror polished stainless steel



CL195

Direct lighting: **LED** spot Indirect lighting: LED strip

Center panel finishing: **PP10** White painted RAL9010

Back panel finishing: **PP10** White painted RAL9010



CL196

Direct lighting: **LED** spot Indirect lighting: LED strip

Center panel finishing: PP10 White painted RAL9010

Side panel finishing: **PP10** White painted RAL9010

HANDRAILS

Stainless Steel



HR62 Square silver brushed



HR62 Square golden mirror polished stainless steel



HR64 Bended silver brushed EN81-70 compliant AS1735.12 compliant G compliant



HR64 Bended golden mirror polished stainless steel



HR65 Bended silver brushed



HR65 Bended golden mirror polished stainless steel

Brushed stainless steel



HR81 Self standing handrail Silver brushed



HR81 Self standing handrail Golden brushed

Wood



HR71** Round Light Wood with brushed stainless steel fixings (WLF)



HR71** Round Dark Wood with brushed stainless steel fixings (WDF)

** Golden brushed stainless steel fixings also available

WALLS

Brushed stainless steel



ST2* Golden



ST5* Copper





MP6 Silver

Textured stainless steel



TS2* Flemish Linen

* Available also for front wall

Mirror polished stainless steel




MP1* Silver



MP2* Golden



MP4* Copper



MP5* Black

Indirect steel



ST21S* Silver

ST21G* Golden

Etched stainless steel



ST26S Silver Swing



ST28S Silver Pop



ST31S Silver High-rise



ST32S Silver Pleat



ST33S Silver Curve



ST34S Silver Diamond




ST36S Silver Graphics



ST37S Silver Chain



ST38S Silver Ornament



ST39SB Bamboo




ST40S Silver Polygon



ST41S Silver Hexagon

ST28G Golden Pop



ST42S Silver Circle



ST32G Golden Pleat



ST33G Golden Curve



ST26G Golden Swing



ST34G Golden Diamond



ST36G Golden Graphics



ST37G Golden Chain

ST31GGolden High-rise



ST38G Golden Ornament

WALLS

Etched stainless steel



ST31C Copper High-Rise



ST36C Copper Graphics



ST39CB Copper Bamboo



ST40C Copper Polygon



ST41C Copper Hexagon




ST42C Copper Circle



ST40B Black Polygon



ST41B Black Hexagon



ST42B Black Circle

Wood pattern laminate



L88 Cane



L89 Sand Oak



L90 Cherry



L91 Colorado White

3D laminate



L101 Black



L102 Cream White



L103 Cappuccino



L104 Strawberry Red

FLOORS

Real stone



M3R Black Golden Sand



G1R Rose Black



G2R Green Black



G4R Gray Black

Artificial stone



M4R Natural White



M5R Pebble Gray



M7R Light Sand




M8R Shell White

Accessories and materials

CEILINGS







Lighting: LED stripe, wall washer lighting

Finishing: MP1 Silver mirror polished stainless steel

MP2 Golden mirror polished stainless steel

WALLS

Patterned glass



Colored glass



Steel





F1

Z F1 ST4
Primer painted Asturias Satin Silver



ST2 Golden

A (AISI316) Acid proof



Painted steel







PP22 Fresh Green

PP10 PP18
White painted Linen Brown RAL9010 PP20 Wool Gray






METP2 Chile Red (metallic)



ST21S Silver ST21G Gold









** Only available for car door

Etched stainless steel





ST26S Silver Swing



ST31S Silver High-rise



ST28S Silver Pop



ST37S Silver Chain

Glass





Transparent




ST4 Silver (Frame color)

CEILINGS



Finishing: ST4 Silver brushed stainless steel


MP1 Silver mirror polished stainless steel



Lighting: LED tubes

Finishing: PP10 White painted RAL9010

ST4 Silver brushed stainless steel



CL72

Lighting: LED tubes

Finishing: **PP10** White painted RAL9010

ST4 Silver brushed stainless steel



CL80

Lighting: LED spot

Finishing: PP10 White painted RAL9010

ST4 Silver brushed stainless steel

MP1 Silver mirror polished stainless steel



CL88

Lighting: LED spot

Finishing: ST4 Silver brushed stainless steel

MP1 Silver mirror polished stainless steel MP2 Golden mirror polished stainless steel



CL91

Lighting: LED tubes

Finishing: PP10 White painted RAL9010

ST4 Silver brushed stainless steel



CL94

Lighting: LED tubes

Finishing: PP10 White painted RAL9010

ST4 Silver brushed stainless steel



CL95

Lighting: LED tubes

Finishing: ST4 Silver brushed stainless steel

MP1 Silver mirror polished stainless steel

CEILINGS



CL97

Lighting: LED square

Finishing: **ST4** Silver brushed stainless steel

MP1 Silver mirror polished stainless steel

MP2 Golden mirror polished stainless steel



CL103

Lighting: LED tubes

Finishing: **PP10** White painted RAL9010

ST4 Silver brushed stainless steel



CL151

Lighting: LED panel

Finishing: ST4 Silver brushed stainless steel

MP2 Golden mirror polished stainless steel

Diffuser finishing:





Geometric




CL162

Direct lighting: LED spot lighting Indirect lighting: **LED** tubes Suspending panel finishing:

MP1 Silver mirror polished stainless steel

MP2 Golden mirror polished stainless steel

Back panel finishing: PP10 White painted RAL9010



Lighting: LED stripe, wall washer lighting

Finishing: MP1 Silver mirror polished stainless steel

MP2 Golden mirror polished stainless steel



CL195

Direct lighting: LED spot Indirect lighting: LED strip

Center panel finishing: **PP10** White painted RAL9010

Back panel finishing: **PP10** White painted RAL9010



CL196

Direct lighting: LED spot Indirect lighting: LED strip

Center panel finishing: PP10 White painted RAL9010

Side panel finishing: PP10 White painted RAL9010

MP1 Silver mirror polished stainless steel MP2 Golden mirror polished stainless steel



HANDRAILS

Aluminium



HR31 Round aluminium tube with black plastic end caps



HR34 Round curved aluminium tube with black plastic end caps

Stainless Steel



HR61 Round silver brushed



Round golden mirror polished stainless steel



HR62 Square silver brushed



HR62 Square golden mirror polished stainless steel



HR64 Bended silver brushed EN81-70 compliant AS1735.12 compliant G compliant



HR64Bended golden mirror polished stainless steel



HR65 Bended silver brushed

Brushed stainless steel



HR65 Bended golden mirror polished stainless steel



HR24R Curved ends silver brushed



HR81 Self standing handrail Silver brushed



HR81 Self standing handrail Golden brushed

Wood



HR71** Round Light Wood with brushed stainless steel fixings (WLF)



HR71**
Round
Dark Wood with brushed stainless
steel fixings (WDF)

** Golden brushed stainless steel fixings also available

WALLS

Painted steel



* Available for front wall

Metallic painted steel



Brushed stainless steel








Scotch brite steel





Satin stainless steel

Textured stainless steel



TS2* Flemish Linen

Mirror polished stainless steel









WALLS

Indirect steel





* Available for front wall


ST21S* Silver

ST21G*

Etched stainless steel



ST26S Silver Swing



ST28S Silver Pop



ST31S Silver High-rise



ST32S Silver Pleat



ST33S Silver Curve



ST34S Silver Diamond



Silver Graphics



ST37S Silver Chain



ST38S Silver Ornament



ST39SB Bamboo



ST40S Silver Polygon



ST41S Silver Hexagon

ST28G

Golden Pop



ST42S



Silver Circle



ST31G Golden High-rise



ST32G Golden Pleat



ST33G Golden Curve



ST34G Golden Diamond



ST36G Golden Graphics



ST37G Golden Chain



ST38G Golden Ornament



ST31G Copper High-Rise



ST36C Copper Graphics



ST39CB Copper Bamboo



ST40C Copper Polygon



ST41C Copper Hexagon



ST42C Copper Circle



ST40B Black Polygon



ST41B Black Hexagon



ST42B Black Circle

WALLS

Wood pattern laminate



L88 Cane



L89 Sand Oak



L90 Cherry



L91 Colorado White

3D laminate



L101 Black



L102 Cream White



L103 Cappuccino




L104 Strawberry Red

Patterned glass



G5 Silver Flow




G8 Blue Flow



G10 Magic Twist



G11 Classic Bamboo



G101 Mirror Stripes

Colored class



G102 Copper Mirror



G103 Ocean Blue



G104 Bronze



G107 Black Pearl

FLOORS

PVC



D-6 Light Brown



D24 Moon White



D25 Rocky Gray



D26 Lava Stone



D27 Saturn Brown



D29 Mars Red



D30 Galaxy



D31 Bamboo

Patterned PVC



DG01 Browny



DG02 Chessboard



DG03 Puzzle Soft



DG04 Puzzle Bright



DG05 Legno



DG06 Blusher

Real stone




M3R Black Golden Sand



G1R Rose Black



G2R Green Black



G4R Gray Black

Artificial stone



M4R Natural White



M5R Pebble Gray




M7R Light Sand



M8R Shell White

TENANT DIRECTORY



The printed tenant directory is completely customizable and can be easily updated according to the customer's needs.

Sizes







Directories can be installed either vertically or horizontally.

TD1 Frame finishing: satin aluminum (only one finishing in SOC)

DIGITAL INFO SCREEN

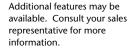


1508

Standard version, 8.4" display Surface mounted



Premium version, 15" display Surface mounted



Frame finishing: satin or mirror polished



Media screen Surface mounted



Media screen Flush mounted

BUFFER RAILS

SKIRTING



Steel



BR1



ST4 Silver



ST2 Gold

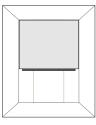
MIRRORS



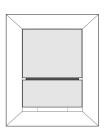
Partial width, partial height



Partial width, medium height



Full width, partial height



Full width, full height

KONE provides innovative and eco-efficient solutions for elevators, escalators, automatic building doors and the systems that integrate them with today's intelligent buildings.

We support our customers every step of the way: from design, manufacturing and installation to maintenance and modernization. KONE is a global leader in managing the smooth flow of people and goods throughout buildings.

This makes us a reliable partner throughout the life cycle of buildings. We are fast, flexible, and we have a well-deserved reputation as a technology leader, with such innovations as KONE MonoSpace®, KONE NanoSpace $^{\text{TM}}$ and KONE UltraRope®.

KONE employs over 55,000 dedicated experts to serve you globally and locally.

KONE CORPORATION

Head office Kartanontie 1

P.O. Box 8 FI-00331 Helsinki Finland Tel. +358 (0)204 751

Corporate offices

Keilasatama 3 P.O. Box 7 FI-02151 Espoo Finland Tel. +358 (0)204 751

www.kone.com